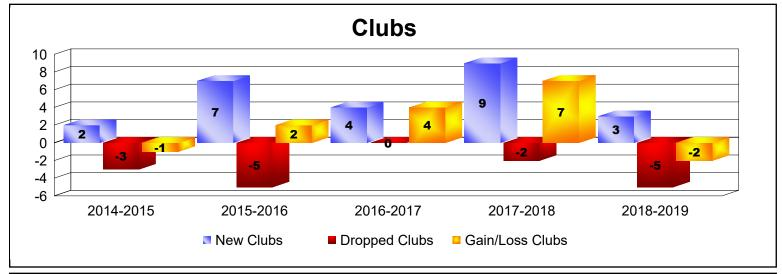
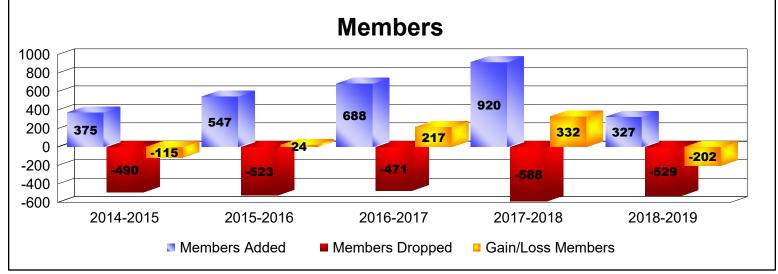
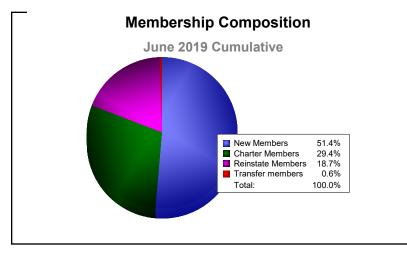
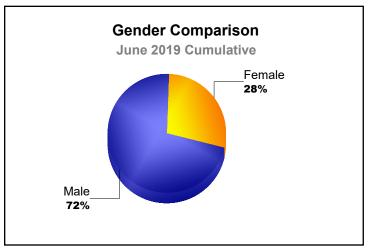
District 3233 C As of June 2019 Cumulative

Year	New Clubs	Dropped Clubs	Gain/ Loss Clubs	New Members	Charter Members	Reinstate Members	Transfer Members	Total Member Added	Total Members Dropped	Gain/ Loss Members
2014-2015	2	-3	-1	235	87	49	4	375	-490	-115
2015-2016	7	-5	2	265	192	88	2	547	-523	24
2016-2017	4	0	4	341	186	156	5	688	-471	217
2017-2018	9	-2	7	575	256	88	1	920	-588	332
2018-2019	3	-5	-2	168	96	61	2	327	-529	-202
Average	5	-3	2	317	163	88	3	571	-520	51









MBR0065 Page 1 of 1 10/23/2019 1:29:21PM